Healthy Youth Survey 2023

Tribal HYS Registration Informational Meeting

April 25, 2023





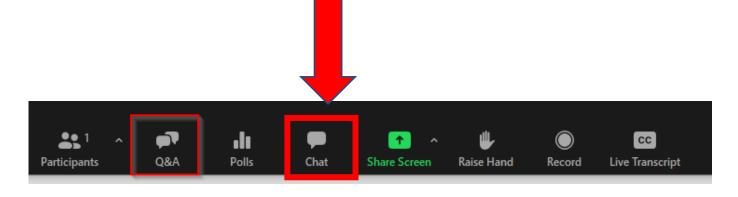
Welcome, Acknowledgement, Opening Blessing, and Introductions

Today's Facilitators

- Maayan Simckes, Derick Sekyere, DOH
 - healthy.youth@doh.wa.gov
- Lucilla Mendoza, HCA
 - Iucilla.mendoza@hca.wa.gov
- Susan Richardson, Looking Glass Analytics (contractor)
 - surveyadmin@askhys.net



Have a question during the meeting today? Use the chat button!



Please note, this meeting is being recorded.



Outline

HYS Background

- General overview
- Current process
- Native Youth in the Results
 - What can the data show us?
- Making the HYS Better for Native Youth
 - HYS Tribal Workgroup efforts
- Registration Process
 - ► Who, When, and How
- Q & A



HYS Background



Statewide Effort & Support









HYS Planning Committee

Funding: Dedicated Cannabis Account



HYS Purpose

- Anonymous and voluntary survey designed to identify and monitor factors that affect the health of youth in Washington
- Similar youth surveys have been conducted across the state since 1988
- Survey results can indicate changes in health behaviors over time and schools and communities can use the results to identify important areas of need



HYS Topics

Abuse

- Bullying and harassment
- Community risk and protection
- Demographics and miscellaneous
- Disability, health conditions and care, sleep
- Family risk and protection
- Mental health, social and emotional, and quality of life
- Nutrition and physical activity

- Alcohol, tobacco and other drug (ATOD) use
- Peer-individual risk and protection
- Safety, fighting, gangs and gambling
- School risk and protection
- School support, prevention, attendance
- Sexual Health



HYS 2021

- First primarily-electronic HYS
- Over 208,000 students
- All 39 Counties
- 215 school districts
- 877 schools
 - 8 not associated with a school district
 - 1 Tribal school
 - 3 Charter schools
 - > The School for the Blind
 - > 3 Private Schools









Why should a Tribal school participate?

Native Youth in the Results



AI/AN Participation (grades 6,8,10,12) AOIC

Race/ethnicity selected	State Sample Num. of Students	Census Num. of Students
American Indian or Alaskan Native	1,721	10,820
Asian or Asian American	4,034	25,501
Black or African American	2,295	14,807
Hispanic or Latino/a	6,859	44,353
Native Hawaiian or Other Pacific Islander	1,022	6,059
White	16,080	96,316
Another Race/Ethnicity	3,794	23,937
		healthy

'n

What are we about to look at?

Results from HYS 2021 representative state sample and AI/AN AOIC students statewide

- ✓ These are **themes** and overall indicators of youth wellbeing.
 - ✓ Best use of 2021 results until we have 2023 data to compare.



Hope* and Community Support

- AI/AN youth in 10th grade were just as likely as their peers to report:
 - Moderate to high hopefulness (66%)
 - Having an adult in the community they could talk to (59%)
 - Opportunities for family prosocial involvement (58%)
 - If I had a personal problem, I could ask my parent(s) for help.
 - My parent(s) give me lots of chances to do fun things with them.
 - My parent(s) ask me what I think before most family decisions affecting me are made.



*Children's Hope Scale






- AI/AN youth in 10th grade were more likely than their peers to report:
 - Depressive feelings (50% vs 38%)
 - Seriously considering suicide in the past year (27% vs 19%)
 - Having made a suicide plan (23% vs 15%)



Substances



- AI/AN youth in 10th grade were more likely than their peers to report any use in the past 30-days of:
 - Alcohol (12% vs 8%)
 - Vaping/e-cigarettes (14% vs 7%)
 - Cannabis (13% vs 7%)
- Were just as likely as their peers to report 30-day use of other illegal drugs (2%)
- Even with these ongoing challenges, AI/AN youth experienced <u>reductions in substance use overall</u> from 2018 to 2021, similar to other youth. However, the complex pandemic environment makes it difficult to know WHY.





Housing Stability

AI/AN youth in 10th grade were more likely than their peers to report:

- Unstable housing (10% vs 5%)
- Homelessness (2% vs 0.4%)





Food Sovereignty

AI/AN youth in 10th grade were:

- Less likely to report having breakfast that day (41% vs 53%)
- Just as likely to report having 5+ fruits and vegetables daily (25%)



Making the HYS Better for Native Youth



HYS Workgroup

- Initiated in 2020 to improve the accessibility and utility of the HYS to Tribal communities
- Tribal liaisons from the four state agencies that run the survey and HYSPC staff
 - Presented at Governor's Indian Health Advisory Council and HCA/DOH Monthly Tribal Meeting for input on proposed activities.
 - Implementation ongoing



Office of Native Education

- Expanded partnership with Office of Native Education at OSPI
- Exploring opportunities to engage with other Native education organizations in the region



Revision Process Updates

Improved the survey revision process to include:

- Presentation at MTM about process and invitation to provide guidance
- Invitation to contribute via a new digital comment platform, accessible to all
- Will continue to explore more improvements



Results Presentation

- Results compiled in partnership with Tribal Epidemiology Centers
- Results presented to Tribal public health partners at Monthly Tribal Meeting
- Ensure this continues to happen



Expanded Use of DTLLs

Throughout the two-year process we use Dear Tribal Leader Letters to proactively inform of:

- Registration
- Results release
- Revision opportunities



Funding for a Fellow

- Received funding to bring on a Native fellow to support expanded efforts of this workgroup
- More on this as it progresses in the coming months



Alone or in Combination

- Based on guidance from Tribal Epidemiology Centers
- Race/ethnicity results are presented as "Alone or in Combination"
- This applies to **all** race/ethnicity categories
- Continue to expand across reporting and build technical assistance for others in learning how to use AOIC data
 - Work with regional TEC partners to better understand best practices for this data use



Alone or in Combination

About HYS	Survey Results	HYS 2023	Resources	Contact	🔒 Login
Quick Links	Frequency Re	ports			
?					
Frequently Asked Questions	Survey Year (Required)	Ame	erican Indian or Alas	ka Native AOIC	
а́	2021	Rep	ort and Grade		
New ~ Data Dashboard	_	Gra	<u>de 6</u>		
ĒQ	Survey Population (Req	uired)	d <u>e 8</u>		
LQ Reports and Analysis	State	Gra	de 10		
	State Sample	Gra	de 12		
ŤŤŤ	O ESD				
Family, School, & Community	ESD 101	~			
Resources	County				
	Adams County	$\mathbf{\vee}$			
	Special Regions (ACH, BHO a	nd RSA)			
	Accountable Communities of He	ealth 🗸			
	Non-Geographic Subpopula	tions			
	American Indian or Alaska Nativ	re AO 🗸			141
				n	ealthy

More activities on the horizon!

- Develop a data release/report for Native youth for Tribal use, guided by Tribal, urban Indian, Native Ed. partners.
- Explore Tribal-specific workshops for Tribes, Tribal orgs, and Tribal schools on HYS reports and using data results.
- Explore data sharing agreements, data books, or other products as appropriate.
- Engage Tribes/Tribal schools to identify AI/AN youth to pilot test survey revisions in future.



HYS 2023 Registration



HYS 2023 Timeline

March 2022-March 2023

Revision process

April-June 2023

- Registration
- October 2023
 - Administration (electronic, in-person)
- Feb-March 2024
 - Results available



HYS Participation

- Any Washington public school with students in grades 6, 8, 10, or 12.
 - Tribal schools
 - Online/virtual schools
 - Private schools can participate on request
 - No detention facilities
 - Small school districts (<150 students in grades 6, 8, 10, 12) can survey additional grades 7, 9, and 11



Student Protections

- HYS is anonymous and voluntary
- HYS is reviewed by the Washington State Institutional Review Board (WSIRB)
- This includes, but isn't limited to approval of:
 - Methods
 - Materials
 - Parent and student notification processes
 - Survey questions
 - Data and results sharing requirements



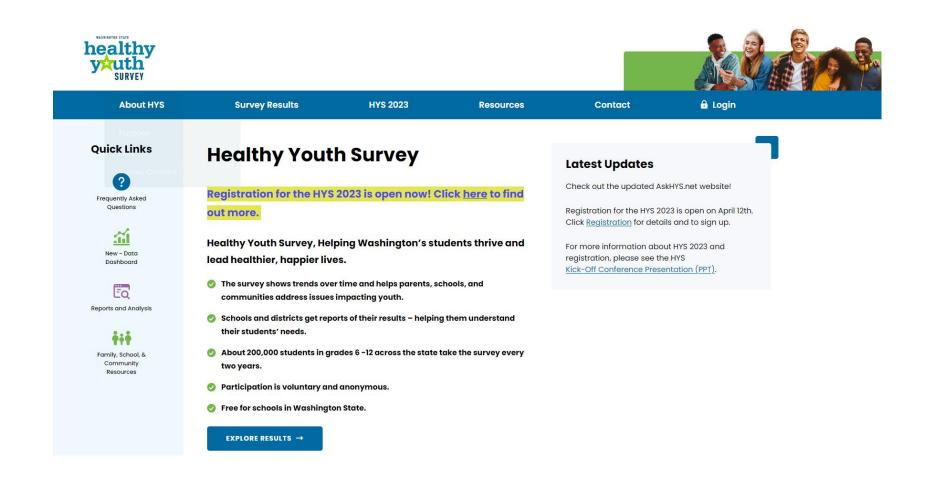


Schools Register for and Administer the Survey

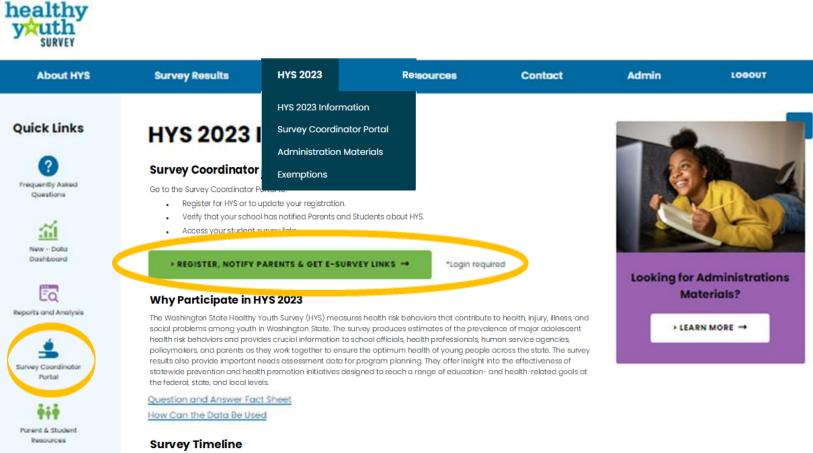
- Schools register now, administer in October 2023
 - Small schools can register odd year grades as well
- Spring 2024
 - Reports are generated for schools with aggregate data when enough students participate
 - Schools can share those reports with anyone they wish, but state agencies never share school-level data
- Statewide report for AI/AN youth produced
 - Would like to improve this to better represent the needs of AI/AN youth
 - Other data sharing conversations underway



New AskHYS.net - Arrived April 12th



HYS 2023 Information page



- Registration April to June 2023
- School preparation and training September 2023
- · Parent and student notification at least two weeks prior to survey administration
- Survey administration October 9th through 27th, 2023
- Survey results winter 2024

Survey Coordinator Portal



About HYS	Survey Results	HYS 2023	Resources	Contact	Admin	LOGOUT
Quick Links	Register a S	School				
Frequently Asked Questions	Select a Schoo	Ы				
New - Data Dashboard	Your OSPI EDS account allow schools, contact your <u>District</u> AskHYS permission.		· ·			
EQ Reports and Analysis	If new schools or schools with dropdown menu, please con	itact <u>SurveyAdmin@</u>	AskHYS.net to add it to the r	egistration system.		
Survey Coordinator Portal	You will receive a confirmation By submitting this registration implement the survey in a st integrity:	n, your school comr	nits to performing the tasks	required to successfully		
Parent & Student Resources	 Assigning staff to coordir Notifying parents and stu 		,			
	 Following all survey adm Ensuring that student pa 					
	Select the school and Please Select a school	click Next to com	plete the online registra	tion form.		

Please Select a school Two Rivers School

NEXT \rightarrow

HYS 2023 Information page

School Registration Status

Use the dropdown menu to find out which schools have registered for the 2023 HYS.

 \sim

School District

Please Select a District

School Name	Survey Coordinator	Optional Questions	Parents Notified
Tumwater High School	Sally Ride	Yes	No
A G West Black Hills High School	Not registered	NA	NA
Tuwmater Milddle School	Neil Armstrong	No	Yes
George Washington Bush Middle School	Not registered	NA	NA
4			۱.

Q+A



Questions?

Candice Wilson, DOH, Tribal Policy Director 0

- Candice.wilson@doh.wa.gov
- Hannah Gorman, Derick Sekyere, Maayan Simckes, DOH
 - healthy.youth@doh.wa.gov
- Tyler Watson, HCA DBHR
 - tyler.watson@hca.wa.gov
- Lucilla Mendoza, HCA
 - Iucilla.mendoza@hca.wa.gov
- Doua Kha, OSPI 0
 - doua.kha@k12.wa.gov
- Susan Richardson, Looking Glass Analytics (contractor) 0
- <u>surveyadmin@askhys.net</u>
 Submit HYS questions and comments directly to
 - https://www.surveymonkey.com/r/HYSquestion





From the Healthy Youth Survey Planning Committee

More information: www.AskHYS.net

To request this document in another format, call 1-800-525-0127. Deaf or hard of hearing customers, please call 711 (Washington Relay) or email civil.rights@doh.wa.gov.

